How Much Housing Does New Hampshire Need?

Jen Czysz, Executive Director, Strafford Regional Planning Commission Noah Hodgetts, Principal Planner, NH Office of Planning and Development Heather McCann, Director of Housing Research, NH Housing







New Hampshire Housing

- Instrumentality of state government; not an agency
- Self-funded; no operating funds from the state
- Project, tenant, and homeowner impact
 - Homebuyer lending more than 50,000 households
 - Multi-family rental construction over 16,000 units financed
 - Direct tenant assistance tens of thousands assisted
- Policy and research
 - Local and regional technical assistance
 - Municipal guidebooks on Workforce Housing and Accessory Dwellings
 - Housing Needs Assessments



New Hampshire Office Of Planning & Development

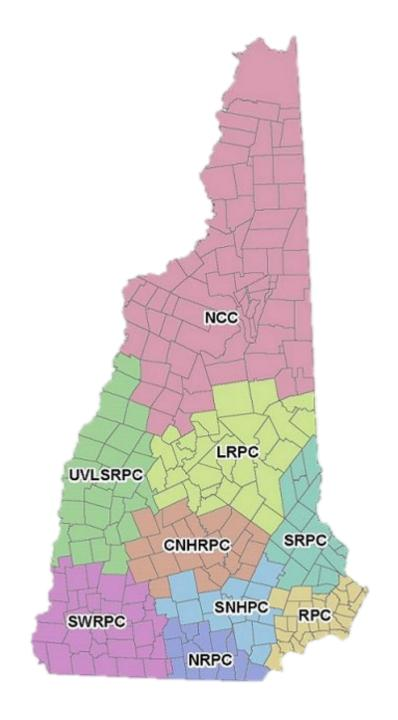
- Effective July 2021 Planning Division of NH Office of Strategic Initiatives was transferred to the Department of Business and Economic Affairs (BEA)
- Programs:
 - Municipal and Regional Assistance
 - Floodplain Management Program
 - State Data Center
 - Geographic Information Systems
- Provide technical assistance to all stakeholders for OPD's programs





Regional Planning Commissions

- Established under NH RSA 36:45
- 9 RPCs in NH
- RPCs cover all 234 municipalities in the state
- Plus, all village districts and unincorporated places



What Is A Housing Needs Assessment?

- Analysis of housing needs and data trends (supply and demand)
- Resource to promote better housing policies
- Mandated function of RPCs per RSA 36:47
 - Intended to assist municipalities local master plan development
 - To be updated every 5 years

The HNA Framework

State Housing Needs Assessment

- Executive Summary
- Existing Conditions
- Housing Supply
- Housing Affordability and Needs Analysis
- Need Forecasts
- NH Stakeholder Summary
- Appendices

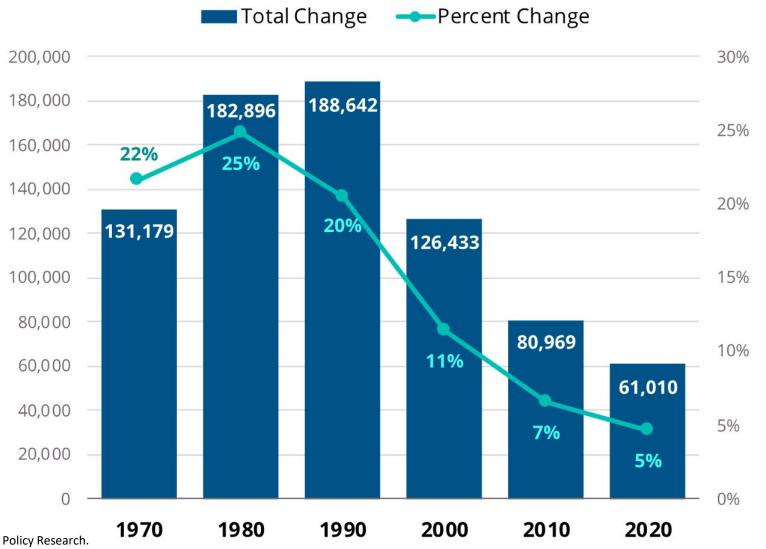
Regional Housing Needs Assessment

- Acknowledgements
- Executive Summary
- Existing Conditions and Trends
- Future Conditions and Trends
- Opportunities and Barriers
- Meeting Local Housing Needs
- Conclusion
- Appendices

Existing Conditions & Trends

- Demographic and Socio-Economic
- Housing Unit Trends and Characteristics
- Housing Market, Cost and Affordability
- Communities of Interest

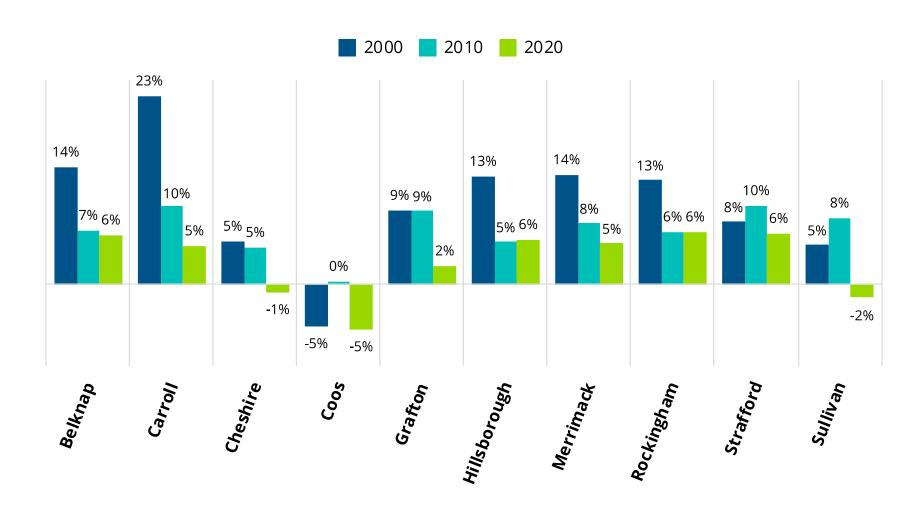
Historic Population



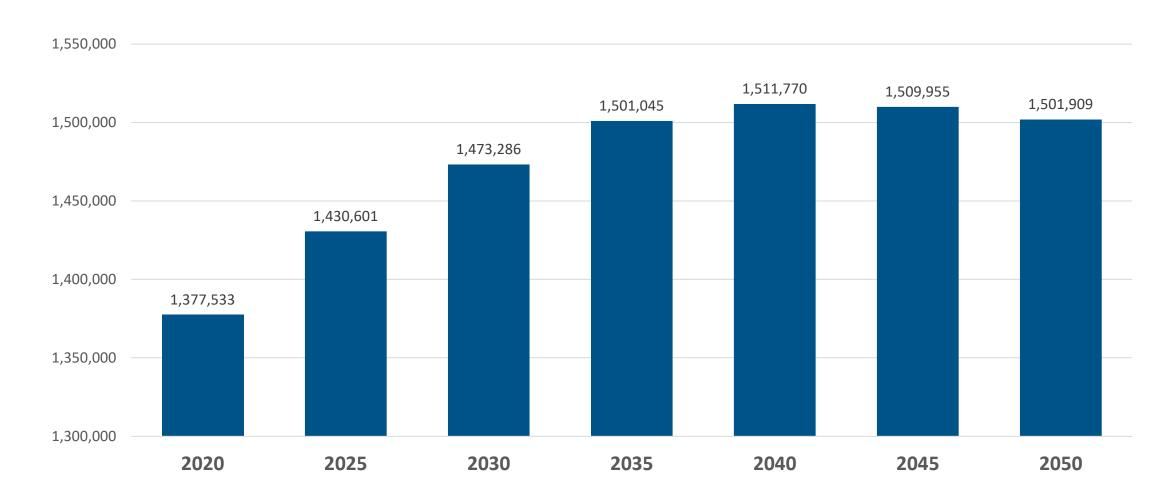
Change in Population by Decade, 1970 to 2020

Source: U.S. Census Bureau, and Root Policy Research.

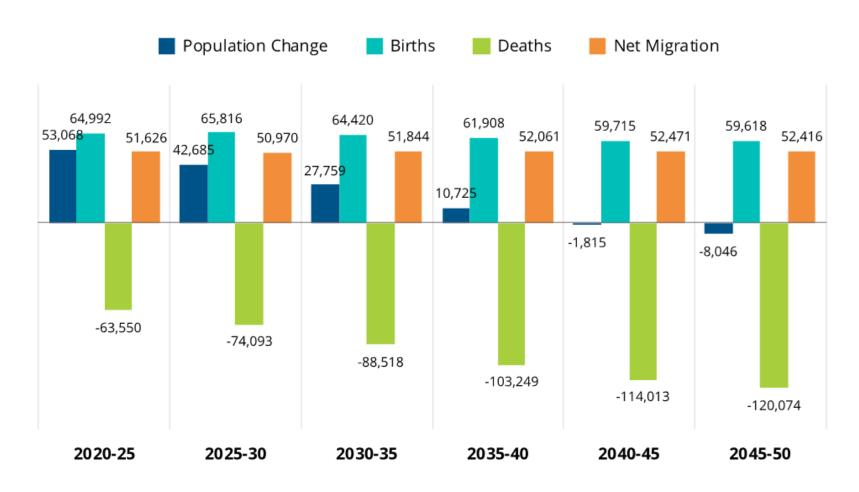
Regional Variation



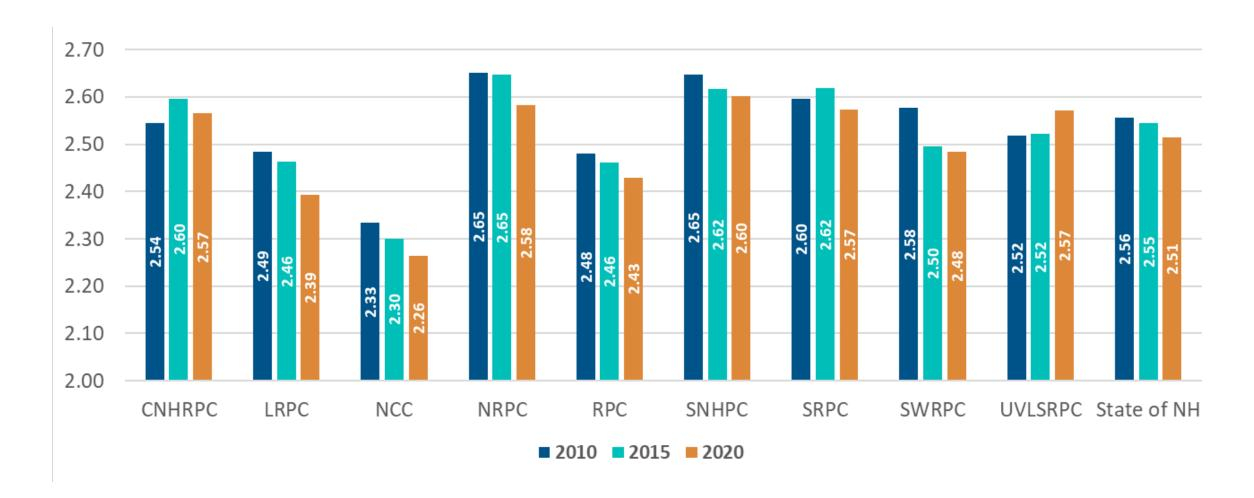
Projected Population: 2020 - 2050



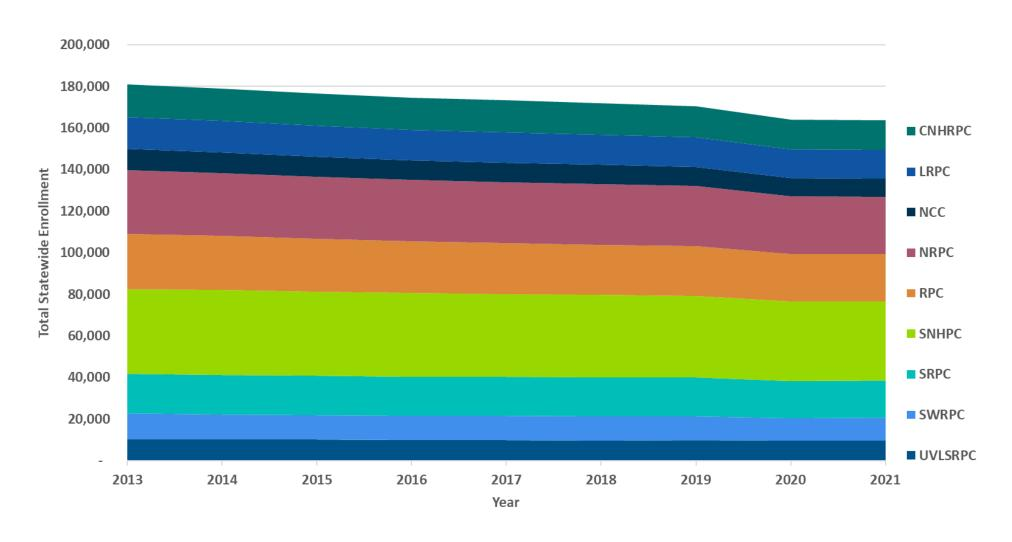
Projected Population Components of Change



Household Sizes

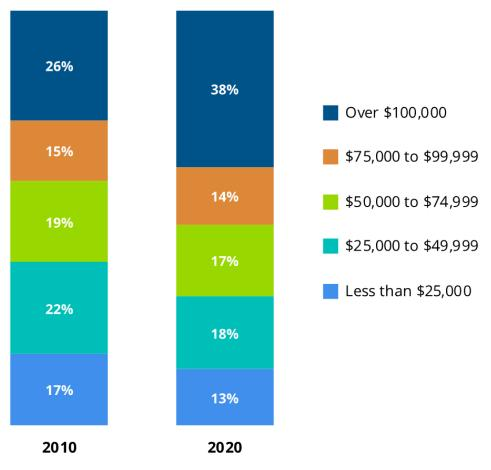


School Enrollment

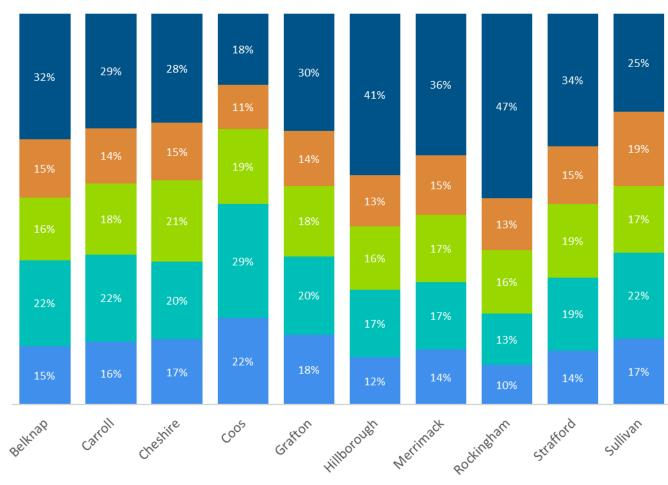


Household Incomes

Income Distribution, 2010 and 2020

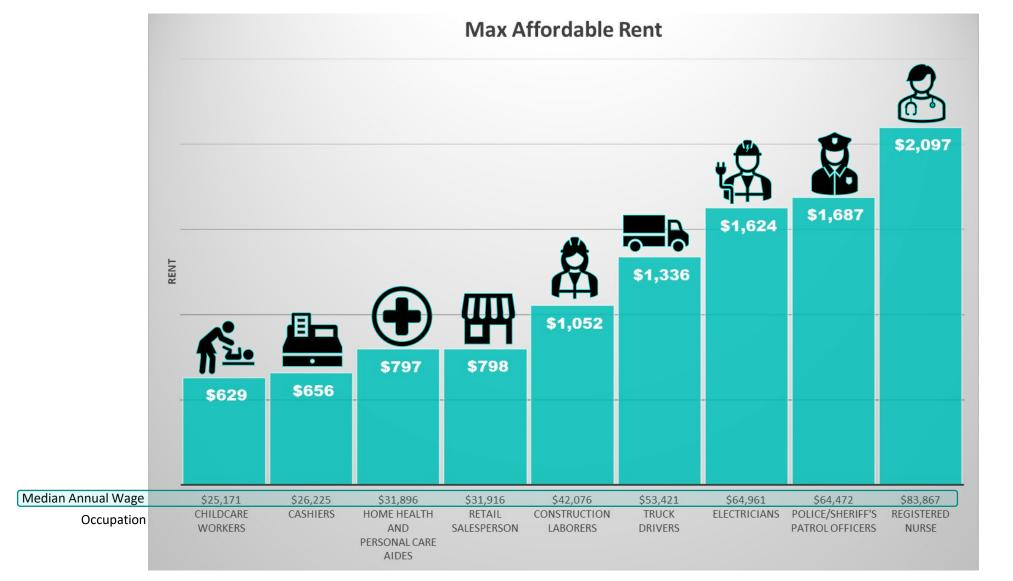


Income Distribution by County, 2020

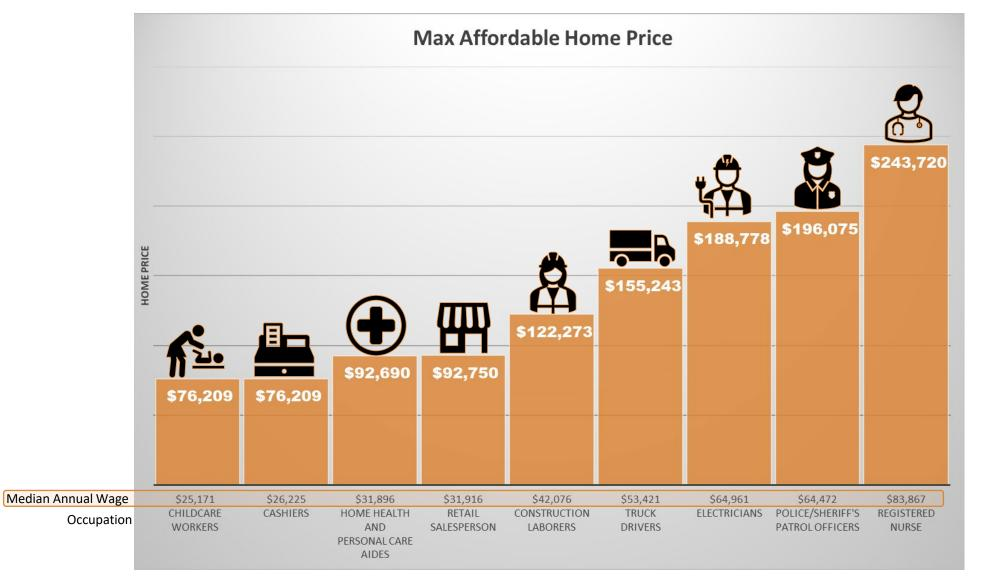


Source: ACS 5-year estimates, and Root Policy Research.

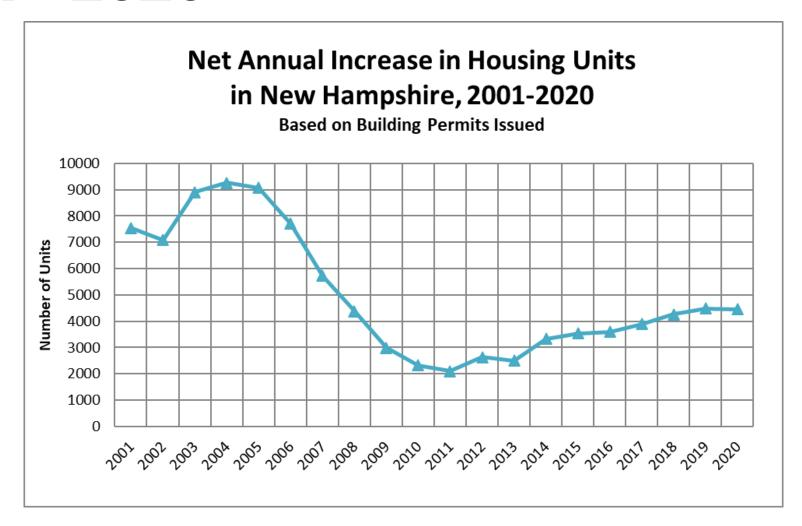
Employment Trends



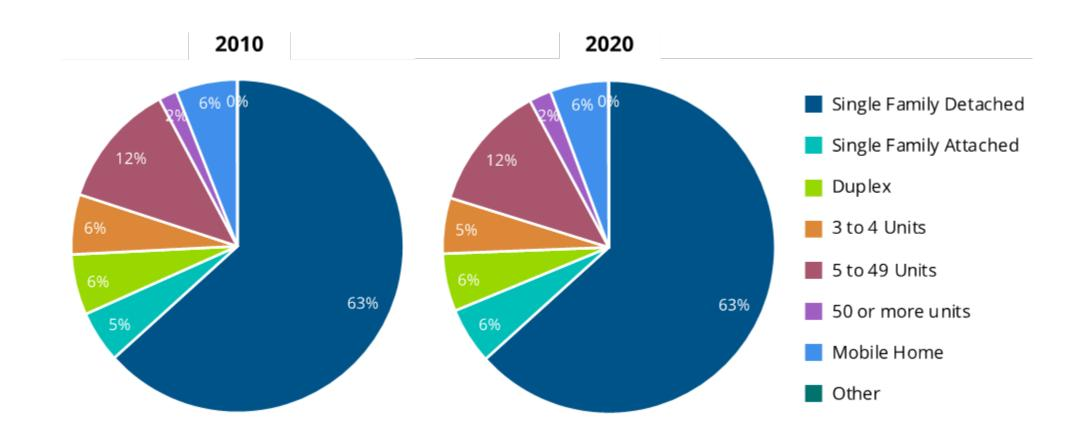
Employment Trends



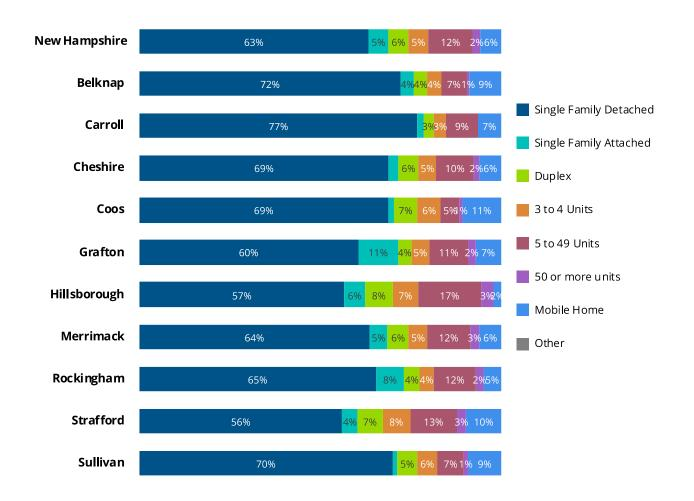
Housing Units Permitted 2001 - 2020



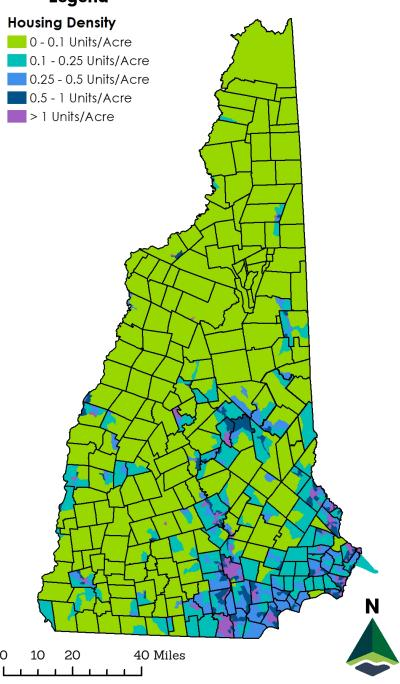
Housing Characteristics



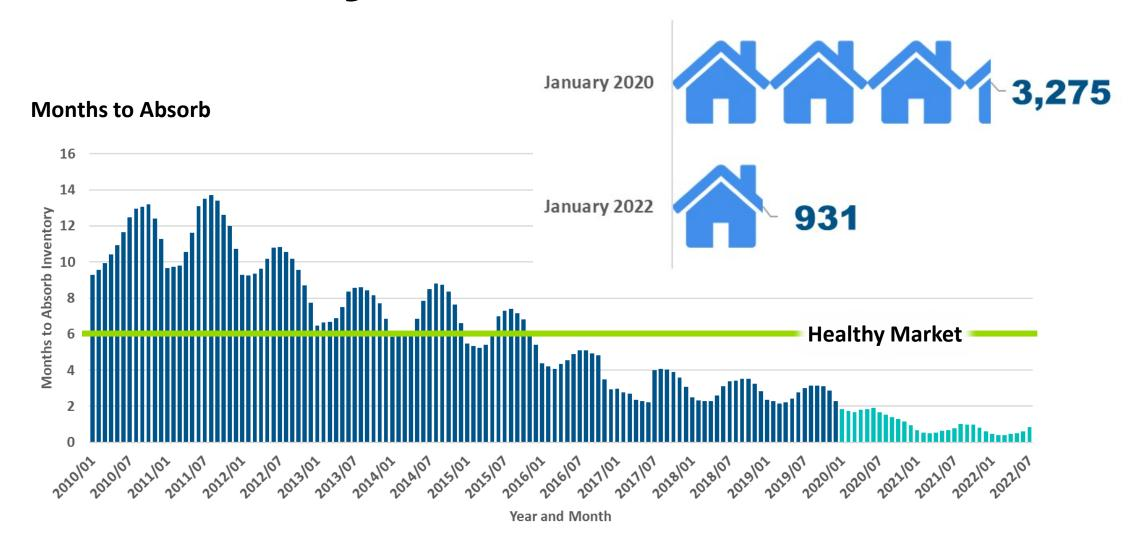
Housing Availability



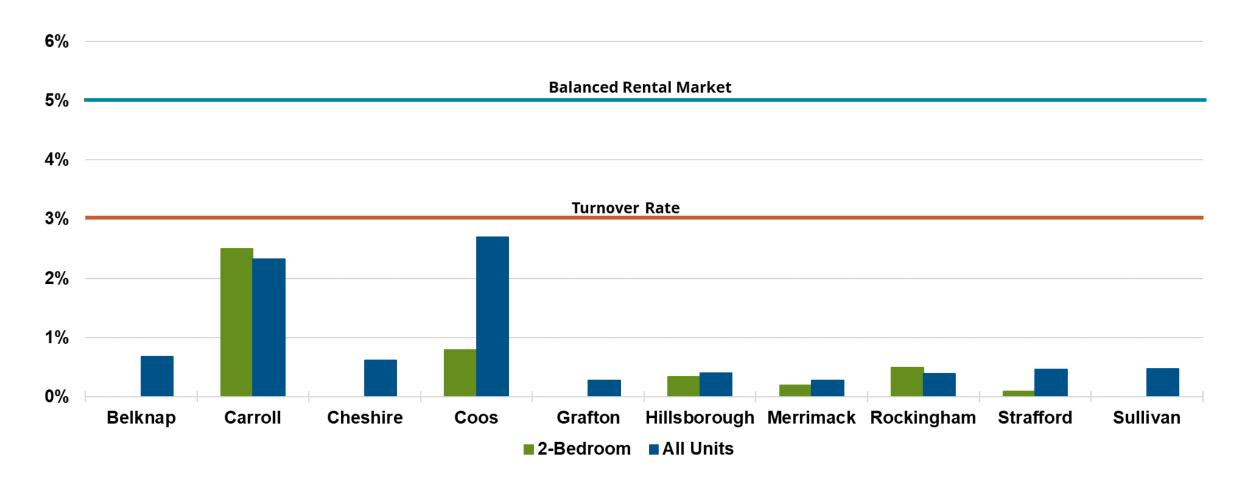
Legend



Availability of Homes for Sale

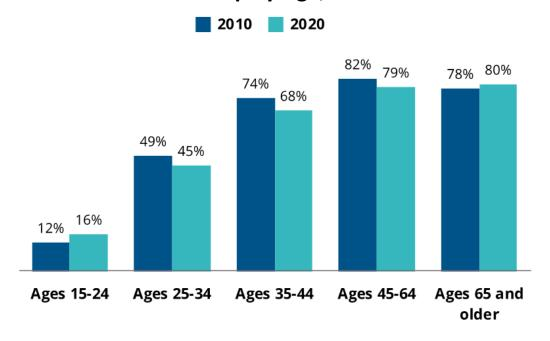


Rental Vacancy Rates



Housing Market Trends - Owner

Homeownership by Age, 2010 and 2020



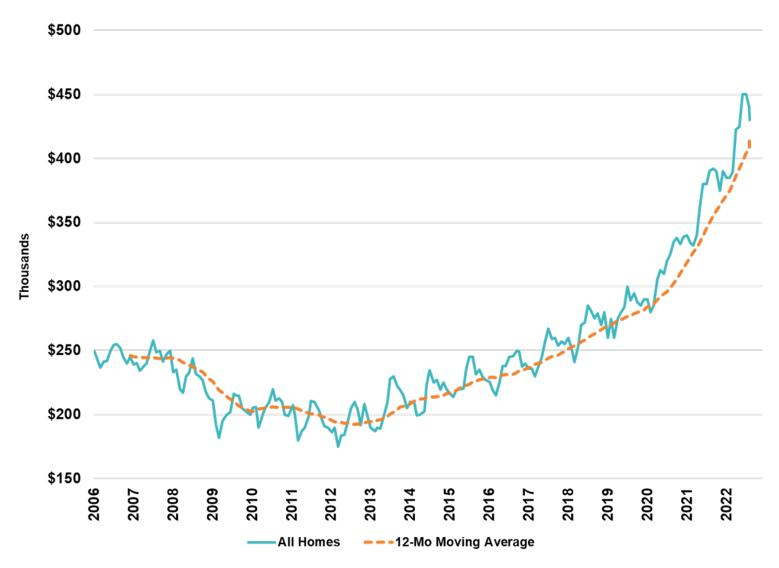
 Homeownership rates have declined for all age groups except for 15-24 year olds (a very small share of owners)

Homeownership by Income, 2010 and 2020



 Middle income households are less likely to be homeowners in 2020 compared to 2010. Steepest drop was for \$75,000 to \$100,000 households


Purchase Price Trends





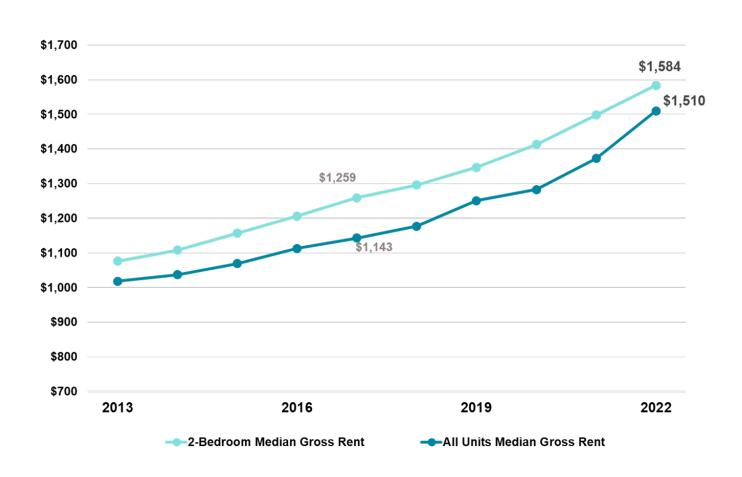
Source: Source: Based on information from the Northern New England Real Estate Network and compiled by NHHFA. Excludes land, interval ownership, seasonal camps/cottages, multi-family properties, mobile/manufactured homes and commercial/industrial property.

Interest Rates





Housing Market Trends - Renter



2-BEDROOM

1-year change **\$\text{\$\exitt{\$**

5-year change **A** 26%

ALL UNITS

1-year change **10%**

5-year change **A** 32%

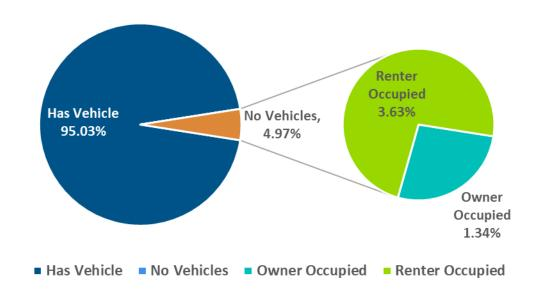
Housing Market Trends - Renter

Number of Renters and Affordable Units by Income, 2010 and 2020

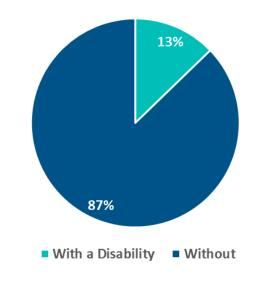
	2010		20	020	2010-2020 Change	
Income	Renters	Affordable Units	Renters	Affordable Units	Renters	Affordable Units
Less than \$24,999	49,115	26,801	41,683	18,739	-7,432	-8,062
\$25,000-\$49,999	43,829	79,547	42,293	70,446	-1,536	-9,101
\$50,000-\$74,999	25,672	24,040	29,961	50,270	4,289	26,230
\$75,000+	21,951	3,673	41,340	9,747	19,389	6,074

Communities of Interest

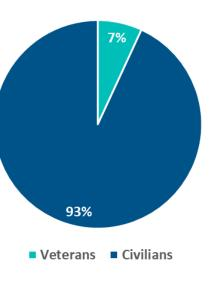
Households by Presence of Vehicles and Tenure, 2020



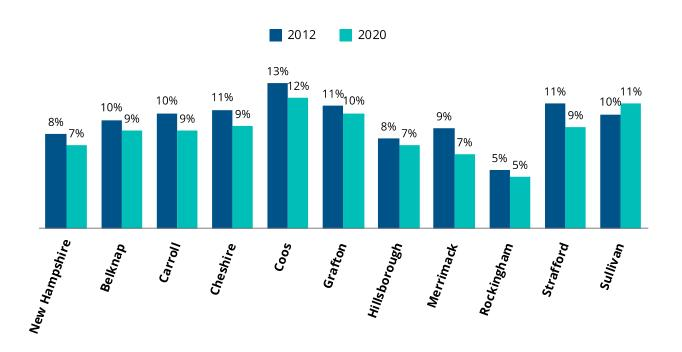
Persons with a Disability, 2020

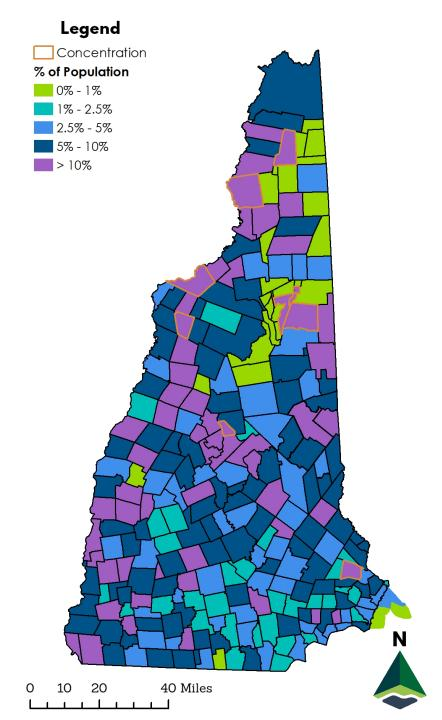


Veterans, 2020

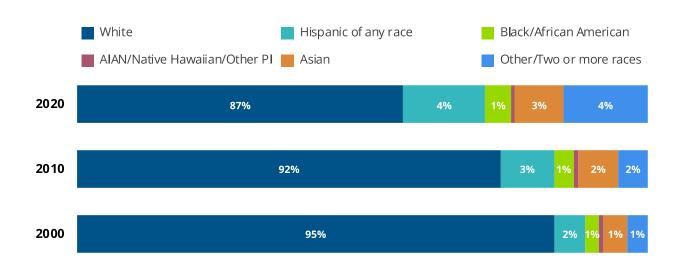


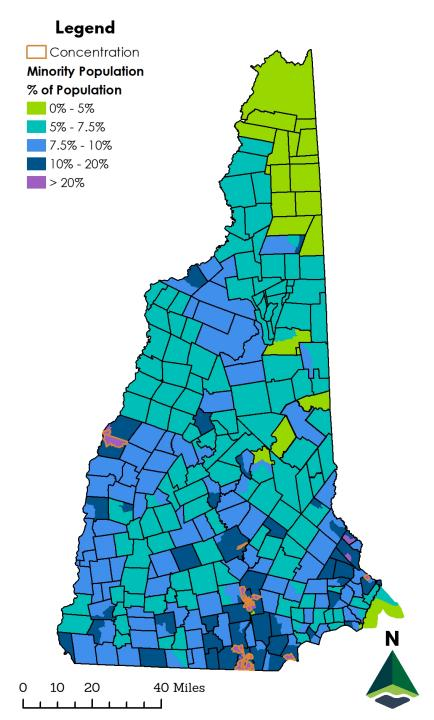
Poverty





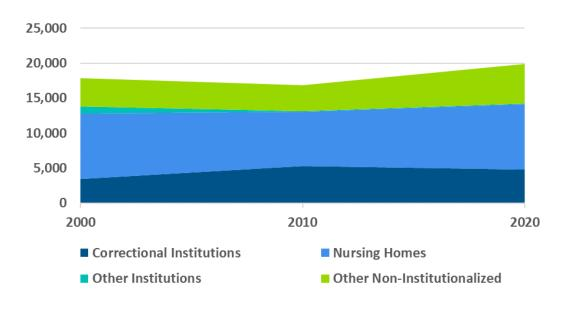
Minorities



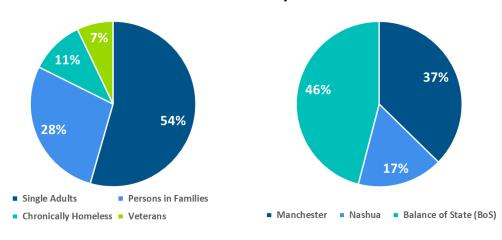


Non-Traditional Housing (Group Quarters, Unhoused)

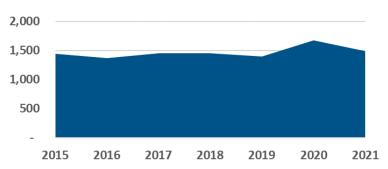
NH Group Quarters Populations, 2000, 2010, 2020



NH Overall Homelessness, 2020



NH Overall Homelessness, 2015-2021



New Trends

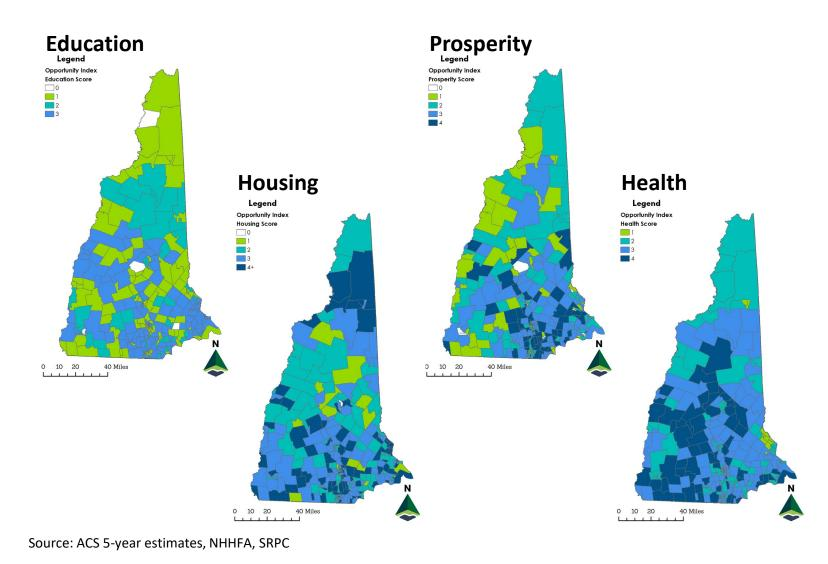
Impacts to Housing Supply and Affordability

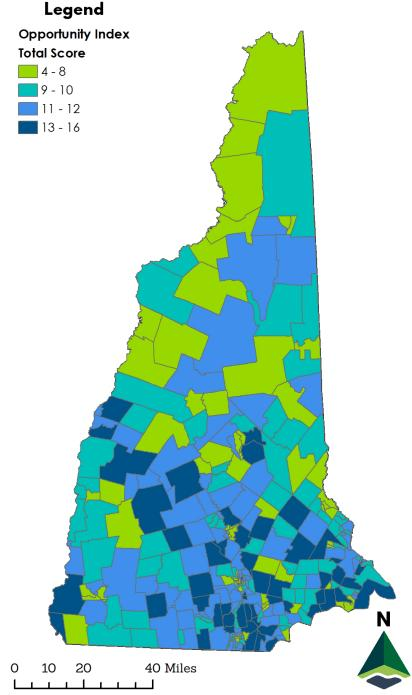
- Covid-19
- Climate Change
- Monetary Policy
- Construction Costs
- Short-Term Rentals
- Fluctuating College/University Enrollment

Opportunities And Barriers

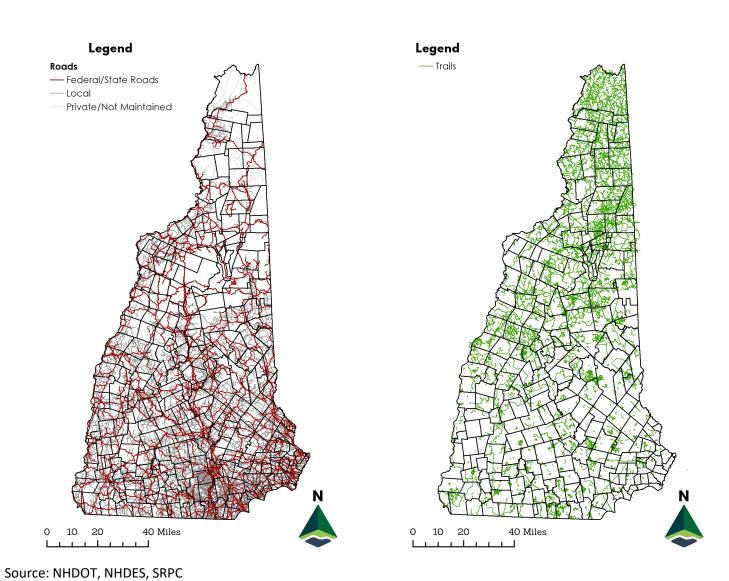
- Land Use Regulations, Policies and Other Controls
- Workforce Challenges and Employment
- Access to Opportunity
- Physical Infrastructure and Services

Opportunity Areas

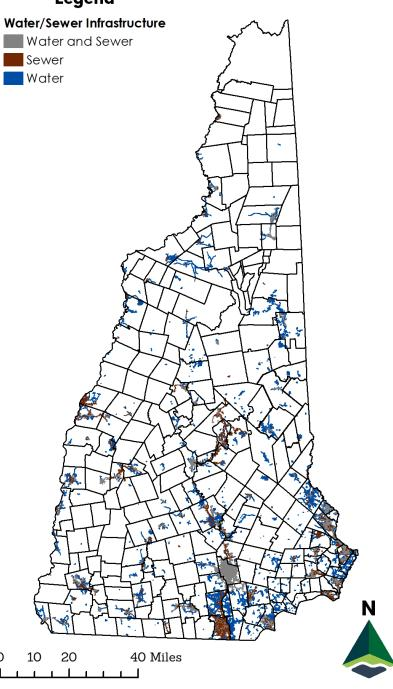




Infrastructure







How Many Units Do We Need Today?

- Existing gap of 23,670 units
 - 12,764 owner units
 - 10,905 rental units
- Includes 11,748 units needed to reach a 5% rental vacancy rate, 2% ownership vacancy rate
- Doesn't factor in housing production in 2021 or 2022

Projected Need: 2020 - 2040

Region	2025	2030	2035	2040
CNHRPC	3,028	5,558	7,261	8,218
LRPC	2,815	5,183	6,683	7,444
NCC	1,782	3,209	4,000	4,272
NRPC	5,143	9,383	12,347	14,217
RPC	5,352	9,834	12,875	14,563
SNHPC	7,212	13,197	17,327	19,800
SRPC	3,289	6,169	8,108	9,520
SWRPC	1,873	3,349	4,242	4,659
UVLSRPC	2,210	4,037	5,126	5,671
State of NH	32,704	59,919	77,969	88,364

Source: Root Policy Research

PLUS....

- Additional units for seasonal use
- And short-term rentals
- To get us to a total statewide need of 102,000 to 111,000 additional units by 2040

Historical Production vs. Projected Need

Region	1991 - 1995	1996 - 2000	2001 - 2005	2006 - 2010	2011 - 2015	2016 - 2020	2021 – 2025 Projected Need	Additional Units Needed Above '16 - '20 Production Levels to Meet '25 Projected Need	% Increase in Housing Production Above '16 - '20 Levels to Meet '25 Projected Need
CNHRPC	1,496	2,762	3,662	1,590	734	1,297	3,028	1,731	233%
LRPC	2,649	3,497	5,785	2,370	1,430	1,924	2,815	891	146%
NCC	1,729	1,963	3,917	1,542	766	1,424	1,782	358	125%
NRPC	3,397	4,767	4,949	2,037	2,109	3,586	5,143	1,557	143%
RPC	4,157	5,681	5,561	2,126	2,674	3,796	5,352	1,556	141%
SNHPC	3,753	6,861	6,719	2,603	3,337	3,286	7,212	3,926	219%
SRPC	2,093	3,683	6,032	2,303	1,764	2,928	3,289	361	112%
SWRPC	1,296	1,776	2,675	1,219	694	1,151	1,873	722	163%
UVLSRPC	1,381	1,685	2,712	1,797	584	1,284	2,210	926	172%
State of NH	21,951	32,675	42,012	17,587	14,092	20,676	32,704	12,028	158%

Source: OPD, and Root Policy Research

Meeting Housing Needs The Regional Housing Toolbox

...will include the following for each of the tools:

- What is it (definition)
- How It Can Help Your Community
- Getting Started
- Things to Keep in Mind (Considerations)
- Case Studies
- Relevant State Laws
- Other Resources

Tools To Meet Housing Needs

- Accessory Dwelling Units
- Adaptive Use
- Age-Friendly Neighborhoods
- Cluster Developments
- Community Revitalization Tax Incentive (NH RSA 79-E)
- Community Septic Systems
- Reduction of Dimensional Requirements

- Form Based Codes
- Low Income Housing Tax Credit
- NH Housing Opportunity Zones
- Mixed Use Developments
- Tax Increment Finance Districts
- Village Plan Alternative
- Workforce Housing

Contact Information

Jennifer Czysz

Executive Director

Strafford Regional Planning Commission
(603) 994-3500 x100
jczysz@strafford.org | Strafford.org

Noah Hodgetts

Principal Planner

NH Office of Planning & Development

(603) 271-2157

Noah.D.Hodgetts@livefree.nh.gov | nh.gov/osi

Heather McCann

Director, Housing Research

New Hampshire Housing

(603) 310-9251 (d)

hmccann@nhhfa.org | NHHousing.org

Questions?